













INSTALLATION GUIDE

SAFETY & WARNINGS

- 1. This product is rated for indoor installation and is not protected against moisture.
- 2. Do not modify product beyond instructions or warranty will be void.

QUICK SPECS / MODELS

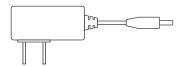
DI-WIFI-RF-TRMS



| Input | Operating Frequency |
|-------|---------------------|
| 5VDC | 868 MHz |

SUPPLIED ACCESSORIES

5VDC Adapter



72 in. CAT5 Cable



ADDITIONAL TOUCHDIAL COMPONENTS



DI-RF-REC-CV-A **TOUCHDIAL Receiver**




DI-RF-REM-RGBW-4 TOUCHDIAL RGB/RGBW 4-Zone Remote Control


INSTALLATION INSTRUCTIONS



INSTALL TOUCHDIAL RECEIVER(S)

Refer to TOUCHDIAL Receiver Installation Guide.







LED Driver

TOUCHDIAL Receiver

LED Luminaire



INSTALL WIFI HUB

See SYSTEM DIAGRAMS 1. & 2. for images.

- a. Plug included 5VDC adapter jack into electrical receptacle and WiFi Hub.
- b. Connect WiFi Hub to home router Ethernet port with CAT5 cable (only when controlling via home network WiFi).



CONNECT TO WIFI NETWORK

- 1. Connect mobile device to home network router:
 - a. Go to WiFi settings in mobile device. Connect to home WiFi network that is connected to TOUCHDIAL WiFi Hub via ethernet cable.

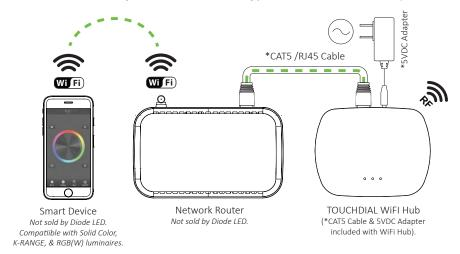


- 2. Connect mobile device directly to WiFi Hub (standalone WiFi Network):
 - a. Go to WiFi settings in mobile device.
 - b. Connect to network 'Easyltng_**'
- ** indicates different numeric values

SYSTEM DIAGRAMS

1. CONNECT MOBILE DEVICE TO HOME NETWORK ROUTER

Allows user to control lights without disconnecting from home WiFi network. Requires Network Router.



2. CONNECT MOBILE DEVICE DIRECTLY TO WIFI HUB

WiFi Hub creates standalone WiFi Network. Requires user to disconnect from Home WiFi and connect to WiFi Hub network to control lights.



WIFI HUB INDICATOR GUIDE



1. Power Indicator

Blue light indicates WiFi Hub is ON.

2. Direct HUB Connection

Blue light indicates mobile device is directly connected to WiFi Hub.

3. WiFi Transmission

Red light Indicates the WiFi transmission function is ON.

ADDITIONAL RESOURCES

Visit the product web page at www.DiodeLED.com for additional product specifications & warranty information.

TOUCHDIAL WIFI HUB SPECIFICATION SHEET

For full specifications.

TOUCHDIAL RGB/RGBW 4-ZONE REMOTE CONTROL SPECIFICATION SHEET & INSTALL GUIDE

For full specifications and installation instructions.

TOUCHDIAL RECEIVER SPECIFICATION SHEET & INSTALL GUIDE

For full specifications and installation instructions.



Toll Free: 877.817.6028 | Fax: 415.592.1596 | www.DiodeLED.com | info@DiodeLED.com © 2015 Elemental LED Inc. All rights reserved. Specifications are subject to change without notice.